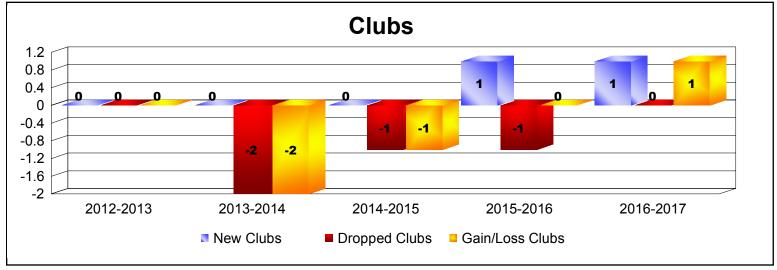
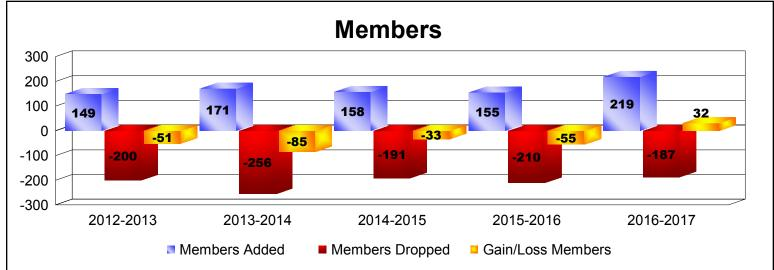
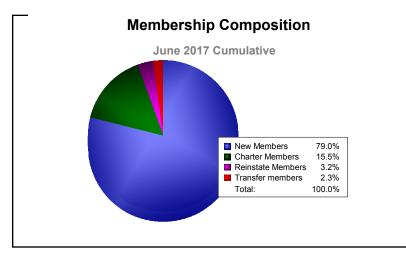
District 23 C

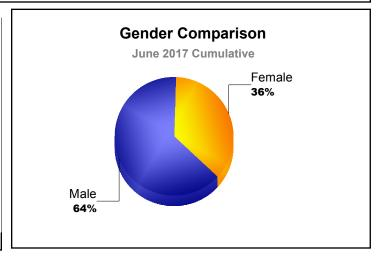
As of June 2017 Cumulative

Year	New Clubs	Dropped Clubs	Gain/ Loss Clubs	New Members	Charter Members	Reinstate Members	Transfer Members	Total Member Added	Total Members Dropped	Gain/ Loss Members
2012-2013	0	0	0	136	0	4	9	149	-200	-51
2013-2014	0	-2	-2	145	0	12	14	171	-256	-85
2014-2015	0	-1	-1	142	2	8	6	158	-191	-33
2015-2016	1	-1	0	120	27	4	4	155	-210	-55
2016-2017	1	0	1	173	34	7	5	219	-187	32
Average	0	-1	0	143	13	7	8	170	-209	-38









MBR0065 Page 1 of 1 7/21/2017 12:48:38PM